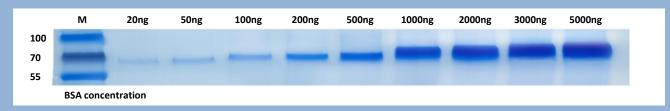


New Innovations

Quick Coomassie Stain



Optimized Post-Stain for complex mixtures, lysates, serum, pure and partially pure proteins

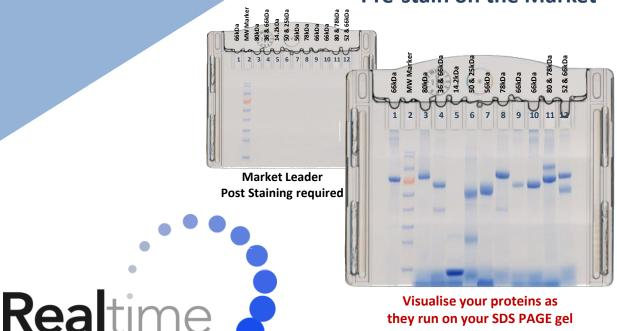
Speed up your SDS PAGE protein staining with:

- FAST SENSITIVE SAFE
- 50 times more sensitivity than other stains

Patent Pending

- Protein bands down to 5ng
- Rapid 1-step procedure
- Ultra low background

The Only Universal Protein Pre-stain on the Market



Visualise your proteins as they run on your SDS PAGE gel

Optimized for pure and partially pure proteins

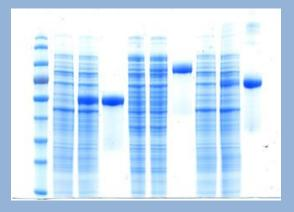
Order codes:	Description:	No of gels (10 lanes)
GEN-QC-Stain-1L	Quick Coomassie Stain (1L)	40
GEN-QC-Stain-3L	Quick Coomassie Stain (3L)	120

HIGH RESOLUTION

Sharp protein bands that you would expect with traditional Coomassie staining

SENSITIVE

RAPID



Samples prepared using Tris-Tricine sample loading buffer and run on a 12% NuSep Tris-Glycine SDS PAGE gel. Stained using Quick Coomassie stain.

Dual Trial pack

LINEAR RANGE

Very low background to Quick Coomassie Stain (30ml) Realtime Stain (0.2ml)

DURABLE

Re-usable up to 3 times!

Produced in

Generon

Realtime

View protein band separation in Realtime during electrophoresis

Instant

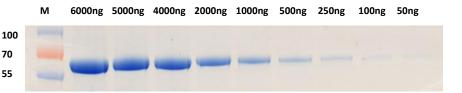
NO Coomassie post staining required

70

55

Customised

Make in-house protein ladders with your own well-characterised proteins GEN-QC-RT-Trial



Sensitivity down to 50ng

UNIQUE

Behaves like Coomassie with NO background

Order codes:	Description:	No. of gels (10 lanes)	No. of lanes
GEN-RT-Stain-2000	Realtime Stain (2ml)	40	400
GEN-RT-Stain-200	Realtime Stain (0.2ml)	4	40

Distributed in Australia by LeTap Bio-Solutions

Telephone: +61 (02) 8197 2639 FAX: +61 (02) 8080 8100 Email: sales@letapsolutions.com Web: www.letapbiosolutions.com

Manufactured by Protein Ark Limited The Innovation Centre, 217 Portobello, Sheffield S1 4DP, UK. Web: www.proteinark.com (LBS-M10002)